



Fitting: Deformable contours

Monday, Feb 21 Prof. Kristen Grauman UT-Austin



Recap so far: Grouping and Fitting







Goal: move from array of pixel values (or filter outputs) to a collection of regions, objects, and shapes.

Grouping: Pixels vs. regions





By grouping pixels based on Gestaltinspired attributes, we can map the pixels into a set of regions.





Each region is consistent according to the features and similarity metric we used to do the clustering.

Kristen Grauma

Fitting: Edges vs. boundaries





Edges useful signal to

indicate occluding

boundaries, shape.

Here the raw edge

output is not so bad...








...but quite often boundaries of interest are fragmented, and we have extra "clutter" edge points.

Fitting: Edges vs. boundaries









With voting methods like the **Hough transform**, detected points vote on possible model parameters.

Given a model of

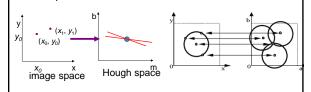
interest, we can

overcome some of the missing and noisy

Kristen Grauma

Voting with Hough transform

Hough transform for fitting lines, circles, arbitrary shapes



In all cases, we knew the explicit model to fit.

Kristen Graum

Today

Fitting an arbitrary shape with "active" deformable contours

Deformable contours

a.k.a. active contours, snakes

Given: initial contour (model) near desired object



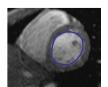
[Snakes: Active contour models, Kass, Witkin, & Terzopoulos, ICCV1987]

aure credit: Yuri Boyko

Deformable contours

a.k.a. active contours, snakes

Given: initial contour (model) near desired object **Goal**: evolve the contour to fit exact object boundary



Main idea: elastic band is iteratively adjusted so as to

- be near image positions with high gradients, **and**
- satisfy shape "preferences" or contour priors

Snakes: Active contour models, Kass, Witkin, & Terzopoulos, ICCV1987]

Figure credit: Yuri Boyko

Deformable contours: intuition









Krieten Grauman

Deformable contours vs. Hough

Like generalized Hough transform, useful for shape fitting; but



Hough Rigid model shape Single voting pass can

detect multiple instances







Deformable contours

Prior on shape types, but shape iteratively adjusted (deforms)
Requires initialization nearby
One optimization "pass" to fit a single contour

Kristen Grauman

Why do we want to fit deformable shapes?





 Some objects have similar basic form but some variety in the contour shape.

risten Graumar

Why do we want to fit deformable shapes?



 Non-rigid, deformable objects can change their shape over time, e.g. lips, hands...

Figure from Kass et al. 1987

risten Grau

Why do we want to fit deformable shapes?






Non-rigid, deformable objects can change their shape over time, e.g. lips, hands...



Kriston Grauma

Why do we want to fit deformable shapes?







Non-rigid, deformable objects can change their shape over time.

Figure credit: Julien Jomier

Kristen Grau

Aspects we need to consider

- · Representation of the contours
- · Defining the energy functions
 - External
 - Internal
- · Minimizing the energy function
- Extensions:
 - Tracking
 - Interactive segmentation

Kriston Grauma

Representation

 We'll consider a discrete representation of the contour, consisting of a list of 2d point positions ("vertices").



 $v_i = (x_i, y_i),$ for i = 0, 1, ..., n-1

 At each iteration, we'll have the option to move each vertex to another nearby location ("state").



Fitting deformable contours

How should we adjust the current contour to form the new contour at each iteration?

- Define a cost function ("energy" function) that says how good a candidate configuration is.
- Seek next configuration that minimizes that cost function.







Kristen Grauman

Energy function

The total energy (cost) of the current snake is



$$E_{\it total} = E_{\it internal} + E_{\it external}$$

Internal energy: encourage *prior* shape preferences: e.g., smoothness, elasticity, particular known shape.

External energy ("image" energy): encourage contour to fit on places where image structures exist, e.g., edges.

A good fit between the current deformable contour and the target shape in the image will yield a low value for this cost function.

External energy: intuition

- · Measure how well the curve matches the image data
- "Attract" the curve toward different image features - Edges, lines, texture gradient, etc.

External image energy How do edges affect "snap" of rubber band? Think of external energy from image as gravitational pull towards areas of high contrast $G_{x}(I)^{2}+G_{y}(I)^{2}$ $-(G_x(I)^2 + G_y(I))^2$

External image energy

• Gradient images $G_{\nu}(x,y)$ and $G_{\nu}(x,y)$





• External energy at a point on the curve is:

$$E_{external}(v) = -(|G_x(v)|^2 + |G_v(v)|^2)$$

• External energy for the whole curve:

$$E_{\textit{external}} = - \sum_{i=0}^{n-1} |G_{x}(x_{i}, y_{i})|^{2} + |G_{y}(x_{i}, y_{i})|^{2}$$

Internal energy: intuition





What are the underlying boundaries in this fragmented edge image?



And in this one?

Internal energy: intuition

A priori, we want to favor **smooth** shapes, contours with low curvature, contours similar to a known shape, etc. to balance what is actually observed (i.e., in the gradient







Internal energy

For a continuous curve, a common internal energy term is the "bending energy".

At some point v(s) on the curve, this is:

$$E_{internal}(v(s)) = \alpha \left| \frac{dv}{ds} \right|^{2} + \beta \left| \frac{d^{2}v}{d^{2}s} \right|^{2}$$
Tension,
Flasticity
Stiffness,
Curpoture





Internal energy

• For our discrete representation,



$$v_i = (x_i, y_i)$$
 $i = 0 \dots n-1$

$$\frac{dv}{ds} \approx v_{i+1} - v_i \qquad \frac{d^2v}{ds^2} \approx (v_{i+1} - v_i) - (v_i - v_{i-1}) = v_{i+1} - 2v_i + v_{i-1}$$

Wheten the see egg ther investiwas we lating to position --- not spatial

image gradients.
$$E_{internal} = \sum_{i=0}^{n-1} \alpha \|v_{i+1} - v_i\|^2 + \beta \|v_{i+1} - 2v_i + v_{i-1}\|^2$$

Why do these reflect tension and curvature?

Example: compare curvature

$$E_{curvature}(v_i) = \|v_{i+1} - 2v_i + v_{i-1}\|^2$$

= $(x_{i+1} - 2x_i + x_{i-1})^2 + (y_{i+1} - 2y_i + y_{i-1})^2$

(2,5)





 $(3-2(2)+1)^2+(1-2(5)+1)^2$ $=(-8)^2=64$

 $(3-2(2)+1)^2+(1-2(2)+1)^2$ $=(-2)^2=4$

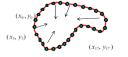
(2,2)

Penalizing elasticity

· Current elastic energy definition uses a discrete estimate of the derivative:

$$E_{elastic} = \sum_{i=0}^{n-1} \alpha \|v_{i+1} - v_i\|^2$$

$$= \alpha \cdot \sum_{i=0}^{n-1} (x_{i+1} - x_i)^2 + (y_{i+1} - y_i)^2$$



What is the possible problem with this definition?

Penalizing elasticity

Current elastic energy definition uses a discrete estimate of the derivative:

$$E_{elastic} = \sum_{i=0}^{n-1} \alpha \| v_{i+1} - v_i \|^2$$

$$= \alpha \cdot \sum_{i=0}^{n-1} ((x_{i+1} - x_i)^2 + (y_{i+1} - y_i)^2 - \overline{d})^2$$



Instead:

where d is the average distance between pairs of points - updated at each iteration.

Dealing with missing data

The preferences for low-curvature, smoothness help deal with missing data:







Illusory contours found!

Extending the internal energy: capture shape prior

 If object is some smooth variation on a known shape, we can use a term that will penalize deviation from that shape:



$$E_{internal} += \alpha \cdot \sum_{i=0}^{n-1} (\nu_i - \hat{\nu}_i)^2$$

where $\{\hat{v_i}\}$ are the points of the known shape.



Fig from Y. Boykov

Total energy: function of the weights

$$E_{total} = E_{internal} + \gamma E_{external}$$

$$E_{external} = -\sum_{i=0}^{n-1} |G_x(x_i, y_i)|^2 + |G_y(x_i, y_i)|^2$$

$$E_{internal} = \sum_{i=0}^{n-1} \left(\alpha \left(\overline{d} - \left\| v_{i+1} - v_{i} \right\| \right)^{2} + \beta \left\| v_{i+1} - 2v_{i} + v_{i-1} \right\|^{2} \right)$$

Total energy: function of the weights

• e.g., lpha weight controls the penalty for internal elasticity







large lpha

medium lpha

small lpha

Fig from Y. Boykov

Recap: deformable contour

- · A simple elastic snake is defined by:
 - A set of n points,
 - An internal energy term (tension, bending, plus optional shape prior)
 - An external energy term (gradient-based)



- Initialize in the vicinity of the object
- Modify the points to minimize the total energy



Krieten Grauma

Energy minimization

- Several algorithms have been proposed to fit deformable contours.
- · We'll look at two:
 - Greedy search
 - Dynamic programming (for 2d snakes)

Energy minimization: greedy

- For each point, search window around it and move to where energy function is minimal
 - Typical window size, e.g., 5 x 5 pixels
- Stop when predefined number of points have not changed in last iteration, or after max number of iterations



- Convergence not guaranteed
- Need decent initialization

Kristen Grauma

Energy minimization

- Several algorithms have been proposed to fit deformable contours.
- We'll look at two:
 - Greedy search
 - Dynamic programming (for 2d snakes)

Energy minimization: dynamic programming





With this form of the energy function, we can minimize using dynamic programming, with the Viterbi algorithm.

Iterate until optimal position for each point is the center of the box, i.e., the snake is optimal in the local search space constrained by boxes.

Energy minimization: dynamic programming

· Possible because snake energy can be rewritten as a sum of pair-wise interaction potentials:

$$E_{total}(v_1,...,v_n) = \sum_{i=1}^{n-1} E_i(v_i,v_{i+1})$$

Or sum of triple-interaction potentials.

$$E_{total}(v_1,...,v_n) = \sum_{i=1}^{n-1} E_i(v_{i-1},v_i,v_{i+1})$$

Snake energy: pair-wise interactions

$$\begin{split} E_{\textit{total}}(x_1, \dots, x_n, y_1, \dots, y_n) &= & -\sum_{i=1}^{n-1} |G_x(x_i, y_i)|^2 + |G_y(x_i, y_i)|^2 \\ &+ & \alpha \cdot \sum_{i=1}^{n-1} (x_{i+1} - x_i)^2 + (y_{i+1} - y_i)^2 \end{split}$$
 Re-writing the above with $v_i = (x_i, y_i)$:

$$\begin{aligned} & \sum_{i=1}^{n} (i_{i+1} - i_{i}) & \text{i} = i_{i+1} \\ & \text{i} = \sum_{i=1}^{n} \| G(v_{i}) \|^{2} & + & \alpha \cdot \sum_{i=1}^{n-1} \| v_{i+1} - v_{i} \|^{2} \end{aligned}$$

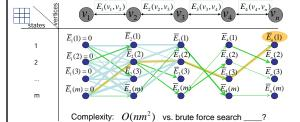
$$E_{total}(v_1, ..., v_n) = E_1(v_1, v_2) + E_2(v_2, v_3) + ... + E_{n-1}(v_{n-1}, v_n)$$

where $E_i(v_i, v_{i+1}) = -\|G(v_i)\|^2 + \alpha \|v_{i+1} - v_i\|^2$

Viterbi algorithm

Main idea: determine optimal position (state) of predecessor, for each possible position of self. Then backtrack from best state for last vertex.

$$E_{total} = E_1(v_1, v_2) + E_2(v_2, v_3) + \dots + E_{n-1}(v_{n-1}, v_n)$$



Energy minimization: dynamic programming





With this form of the energy function, we can minimize using dynamic programming, with the Viterbi algorithm.

Iterate until optimal position for each point is the center of the box, i.e., the snake is optimal in the local search space constrained by boxes.

Energy minimization: dynamic programming

DP can be applied to optimize an open ended snake

$$E_1(v_1, v_2) + E_2(v_2, v_3) + \dots + E_{n-1}(v_{n-1}, v_n)$$

For a closed snake, a "loop" is introduced into the total energy.

$$E_1(v_1,v_2)+E_2(v_2,v_3)+\ldots+E_{n-1}(v_{n-1},v_n)+\underbrace{E_n(v_n,v_1)}_{V_n}$$
 Work around: 1) Fix v₁ and solve for rest . 2) Fix an intermediate node at its position found in (1), solve for rest.

Aspects we need to consider

- · Representation of the contours
- · Defining the energy functions
 - External
 - Internal
- · Minimizing the energy function
- · Extensions:
 - Tracking
 - Interactive segmentation

Tracking via deformable contours

- 1. Use final contour/model extracted at frame t as an initial solution for frame t+1
- 2. Evolve initial contour to fit exact object boundary at frame t+1
- 3. Repeat, initializing with most recent frame.



Tracking Heart Ventricles (multiple frames)

Kristen Graum

Tracking via deformable contours





<u>Visual Dynamics Group</u>, Dept. Engineering Science, University of Oxford.

Applications: Traffic monitoring

Human-computer interaction

Animation

Computer assisted diagnosis in medical imaging

Kristen Graumar

3D active contours



Kristen Grauman

Limitations

· May over-smooth the boundary




· Cannot follow topological changes of objects



Limitations

• External energy: snake does not really "see" object boundaries in the image unless it gets very close to it.



Distance transform

• External image can instead be taken from the distance transform of the edge image.







distance transform

-gradient

Value at (x,y) tells how far that position is from the nearest edge point (or othe binary mage structure)

>> help bwdist

Deformable contours: pros and cons

- · Useful to track and fit non-rigid shapes
- · Contour remains connected
- · Possible to fill in "subjective" contours
- Flexibility in how energy function is defined, weighted.

- · Must have decent initialization near true boundary, may get stuck in local minimum
- Parameters of energy function must be set well based on prior information

Summary

- Deformable shapes and active contours are useful for
 - Segmentation: fit or "snap" to boundary in image
 - Tracking: previous frame's estimate serves to initialize the next
- · Fitting active contours:
 - Define terms to encourage certain shapes, smoothness, low curvature, push/pulls, .
 - Use weights to control relative influence of each component cost
 - Can optimize 2d snakes with Viterbi algorithm.
- Image structure (esp. gradients) can act as attraction force for interactive segmentation methods.