Apache HBase: the Hadoop Database

Yuanru Qian, Andrew Sharp, Jiuling Wang

Agenda

- Motivation
- Data Model
- The HBase Distributed System
- Data Operations
- Access APIs
- Architecture

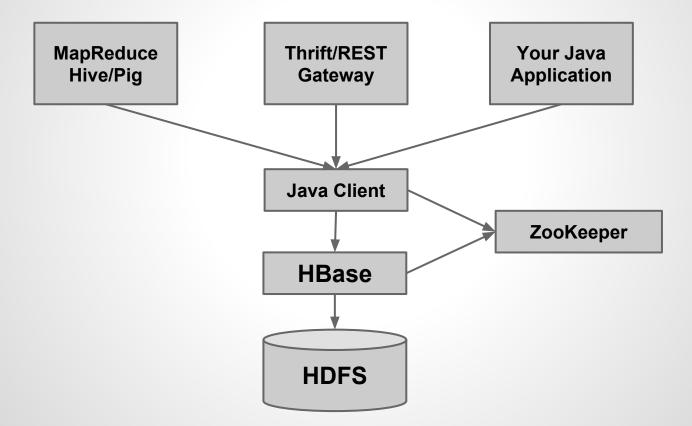
Motivation

- Hadoop is a framework that supports operations on a large amount of data.
- Hadoop includes the Hadoop Distributed File System (HDFS)
- HDFS does a good job of storing large amounts of data, but lacks quick random read/write capability.
- That's where Apache HBase comes in.

Introduction

- HBase is an open source, sparse, consistent distributed, sorted map modeled after Google's BigTable.
- Began as a project by Powerset to process massive amounts of data for natural language processing.
- Developed as part of Apache's Hadoop project and runs on top of Hadoop Distributed File System.

Big Picture



5

An Example Operation

The Job:

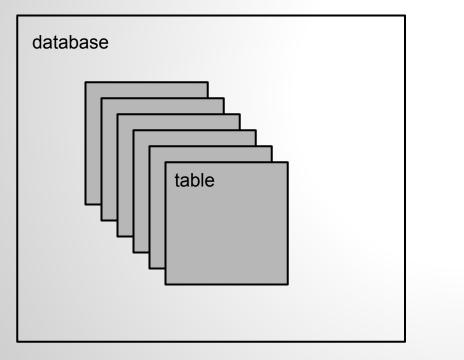
The Table:

A MapReduce job needs to operate on a series of webpages matching *.cnn.com

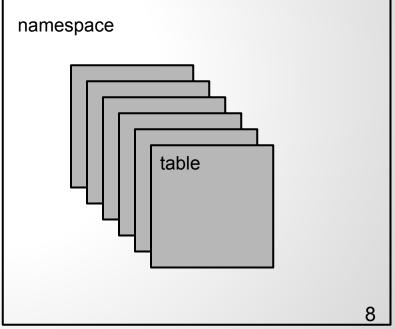
row key	column 1	column 2
"com.cnn.world"	13	4.5
"com.cnn.tech"	46	7.8
"com.cnn.money"	44	1.2 6

The HBase Data Model

Data Model, Groups of TablesRDBMSApache HB



Apache HBase



Data Model, Single Table

RDBMS

table	col1	col2	col3	col4
row1				
row2				
row3				

Data Model, Single Table

Apache HBase

columns are grouped into Column Families

table	fam1		fam2		
	fam1:col1	fam1:col2	fam2:col1	fam2:col2	
row1					
row2					
row3					

Sparse example

Row Key	fam1:contents	fam1:anchor
"com.cnn.www"	contents:html = " <html>"</html>	
	contents:html = " <html>"</html>	
"com.bbc.www"		anchor:cnnsi.com = "BBC"
		anchor:cnnsi.com = "BBC"

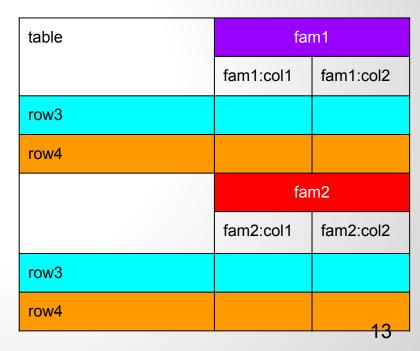
Data is <i>physically</i> stored by Column Family actuality					table	fam1	
						fam1:col1	fam1:col2
					row1		
	co	oncept	act		row2		
table	far		fam2			fam2	
	fam1:col1	fam1:col2	fam2:col1	fam2:col2		fam2:col1	fam2:col2
					row1		
row1							
row2					row2		
							12

Column Families and *Sharding*

Shard A

table	fam1		
	fam1:col1	fam1:col2	
row1			
row2			
	1	fam2	
	fam2:col1	fam2 fam2:col2	
row1			

Shard B



Data Model, Single Table

Apache HBase

(row, column) pairs are Versioned, sometimes referred to as Time Stamps

table		fam1		fam2	
		fam1:col1	fam1:col2	fam2:col1	fam2:col2
row1	v1				
	v2				
row2	v1				
	v2				

Data Model, Single Table

Apache HBase

A (row, column, version) tuple defines a Cell.

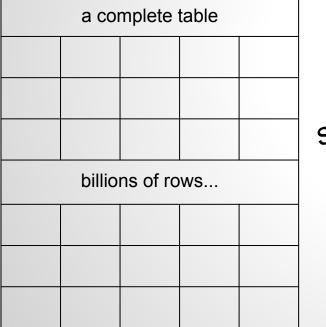
table		fai	m1	fam2	
		fam1:col1	fam1:col2	fam2:col1	fam2:col2
row1	v1				
	v2				
row2	v1				
	v2				

Data Model

- The most basic unit is a column.
- Rows are composed of columns, and those, in turn, are grouped into column families.
- Columns are often referenced as family:qualifier.
- A number of rows, in turn, form a table, and there can be many of them.
- Each column may have multiple versions, with each distinct version contained in a separate cell.

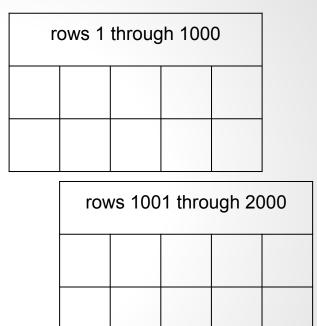
HBase's Distributed System

Scalability thru Sharding





Region**S**

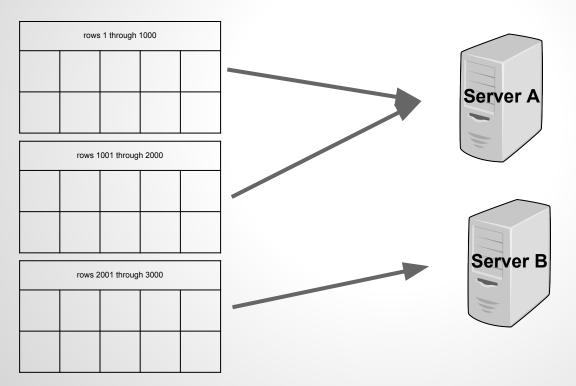


etc.

Scalability thru Sharding

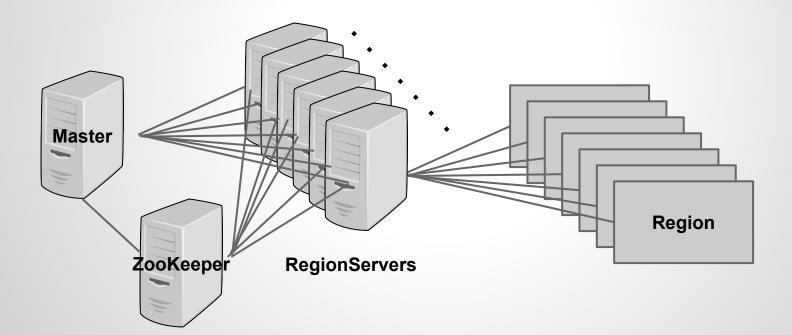
RegionS

RegionServerS

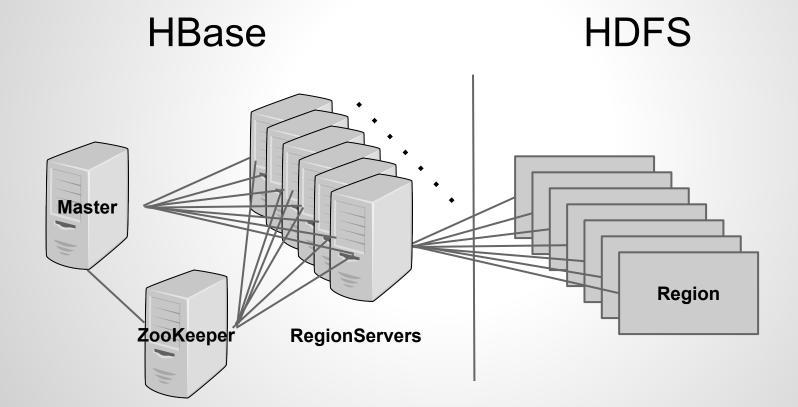


19

Scalability thru Division of Labor An HBase Distributed System

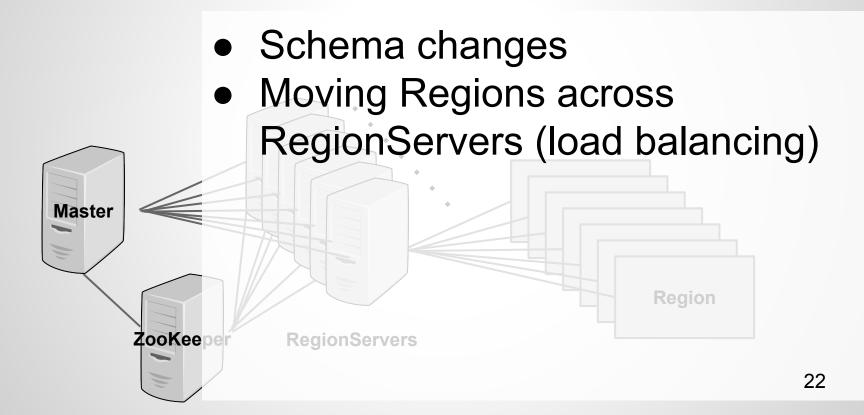


Scalability thru Division of Labor



21

Division of Labor, Master



Division of Labor, ZooKeeper

Locating Regions



Division of Labor, RegionServer

- Data operations (put, get, delete, next, etc.)
 - Some region splits

Region

RegionServers

per

The HBase Distributed System

Region

- a subset of table's rows, like a range partition
- Automatically sharded

RegionServer

• Servers data for reads and writes for a group of regions.

Master

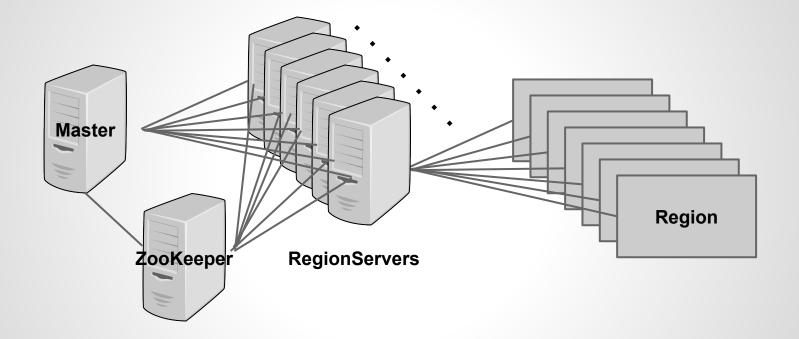
- Responsible for coordinating the RegionServers
- Assign regions, detects failures of RegionServers
- Control some admin functions

ZooKeeper

• Locate data among RegionServers

Availability thru Automatic Failover

- DataNode failures handled by HDFS(replication)
- RegionServer failures handled by Master re-assigning Regions to available RegionServers.
- HMaster failover is handled automatic by having multiple HMasters.



How to Access to HBase?

Java Client Interfaces

• Configuration holds details where to find the cluster and tunable settings.

Roughly equivalent to JDBC connection string.

- **HConnection** represents connections to the cluster.
- **HBaseAdmin** handles DDL operations(create,list,drop,alter,etc)
- **HTable** is a handle on a single HBase table. Send "commands" to the

table.(Put,Get,Scan,Delete).

Scan

//Return the result of columns called cf:qualifier from row 1 to row 1000.

HTable table = ... // instantiate HTable

```
Scan scan = new Scan();
```

scan.addColumn(Bytes.toBytes("cf"),Bytes.toBytes("qualifier")); scan.setStartRow(Bytes.toBytes("row1")); // start key is inclusive scan.setStopRow(Bytes.toBytes("row1000")); // stop key is exclusive ResultScanner scanner = table.getScanner(scan)

```
try {
  for(Result result : scanner) {
```

// process Result instance

```
}
} finally {
```

}

```
scanner.close();
```

Scan

//Return the result of column family called cf from row 1 to row 1000

```
HTable table = ... // instantiate HTable
```

```
Scan scan = new Scan();
```

```
scan.addFamily(Bytes.toBytes("cf"));
```

```
scan.setStartRow( Bytes.toBytes("row1")); // start key is inclusive
```

```
scan.setStopRow( Bytes.toBytes("row1000")); // stop key is exclusive
```

```
ResultScanner scanner = table.getScanner(scan)
```

```
try {
```

```
for(Result result : scanner) {
```

```
// process Result instance
```

```
}
} finally {
```

```
scanner.close();
```

Get

Return an entire row

HTable htable = ... // instantiate HTable

Get get = new Get(Bytes.toBytes("row1"));

Result r = htable.get(get);

Return column family called cf

HTable htable = ... // instantiate HTable
Get get = new Get(Bytes.toBytes("row1"));
get.addFamily(Bytes.toBytes("cf"));
Result r = htable.get(get);

Return the column called cf:qualifier

HTable htable = ... // instantiate HTable
Get get = new Get(Bytes.toBytes("row1"));
get.addColumn(Bytes.toBytes("cf"),Bytes.
toBytes("qualifier"));
Result r = htable.get(get);

Return column family in version2.

HTable htable = ... // instantiate HTable
Get get = new Get(Bytes.toBytes("row1"));
get.addFamily(Bytes.toBytes("cf"));
get.setTimestamp(v2);
Result r = htable.get(get);

Delete

Delete an entire row

HTable htable = ... // instantiate HTable

Delete delete = new Delete(Bytes.toBytes("row1"));

htable.delete(delete);

Delete the latest version of a specified column

```
HTable htable = ... // instantiate HTable
Delete delete = new Delete(Bytes.toBytes("row1"));
delete.deleteColumn(Bytes.toBytes("cf"),Bytes.
toBytes("qualifier"));
```

```
htable.delete(delete);
```

Delete a specified version of a specified column

HTable htable = ... // instantiate HTable
Delete delete = new Delete(Bytes.toBytes
("row1"));
delete.deleteColumn(Bytes.toBytes("cf"),
Bytes.toBytes("qualifier"),version);
htable.delete(delete);

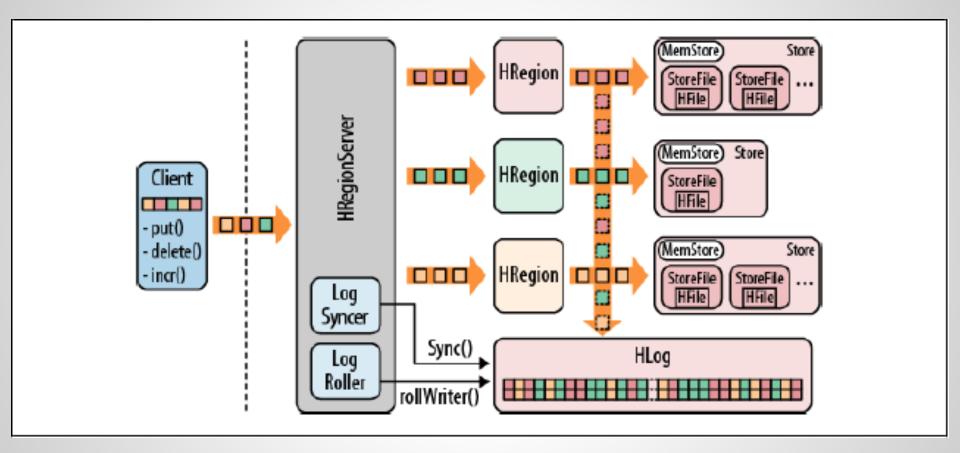
Put

Put a new version of a cell using current timestamp by default

HTable htable = ... // instantiate HTable
Put put = new Put(Bytes.toBytes("row1"));
put.add(Bytes.toBytes("cf"),Bytes.toBytes
("qualifier"),Bytes.toBytes("data"));
htable.put(put);

Overwriting an existing value

HTable htable = ... // instantiate HTable
Put put = new Put(Bytes.toBytes("row1"));
put.add(Bytes.toBytes("cf"),Bytes.toBytes
("qualifier"),timestamp,Bytes.toBytes
("data"));
htable.put(put);



Implementation Details of Put

- 1. The client initiates an action that modifies data.
- 2. Modification is wrapped into a KeyValue object instance and sent over to the HRegionServer that serves the matching regions.
- 3. Once the KeyValue instance arrives, they are routed to the HRegion instances that are responsible for the given rows.
- 4. The data is written to the Write-Ahead Log, and then put into MemStore of the actual Store that holds the record.
- 5. When the memstores get to a certain size, the data is persisted in the background to the filesystem.

Join?

- HBase does not support join.
 - NoSql is mostly designed for fast appends and key-based retrievals.
 - Joins are expensive and infrequent.
- What if you still need it?
 - Write a MapReduce join to make it.
 - At Map function, read two tables. The output key should be the value on the joined attribute for table1 and table2.
 - At Reduce function, "join" the tuple that contains the same key.
 - Other implementations using Hive/Pig/...

Other Clients

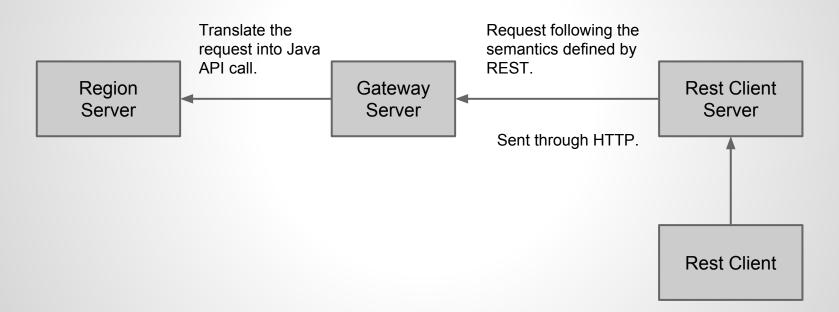
Use some sort of proxy that translate your request into an API call.

- These proxies wrap the native Java API into other protocol APIs.
- Representational State Transfer(REST)
- Protocol Buffers, Thrift, Avro

REST

- is a protocol between the gateways and the clients.
- uses HTTP verbs to perform an action, giving developers a wide choice of languages and programs to use.
- suffers from the verbosity level of the protocol. Humanreadable text, be in plain or XML-based, is used to communicate between the client and server.

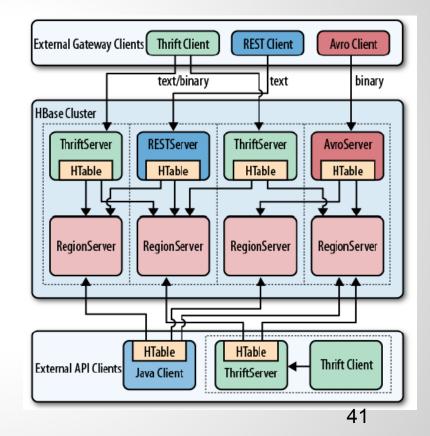
REST



Improvements

Companies with large server farms, extensive bandwidth usage, and many disjoint services felt the need to reduce the overhead and implemented their own Remote Procedure Call(RPC) layers.

- Google Protocol Buffers
- Facebook Thrift
- Apache Avro

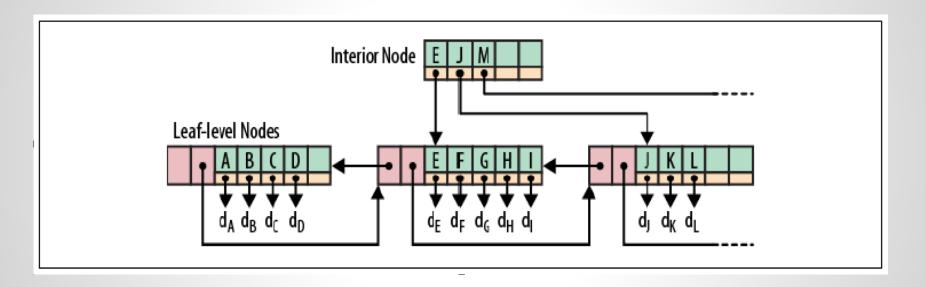


Architecture

storage structures:

- B+ Trees (typical RDBMS storage)
- Log-Structured Merge-Trees(HBase)

B+ Trees

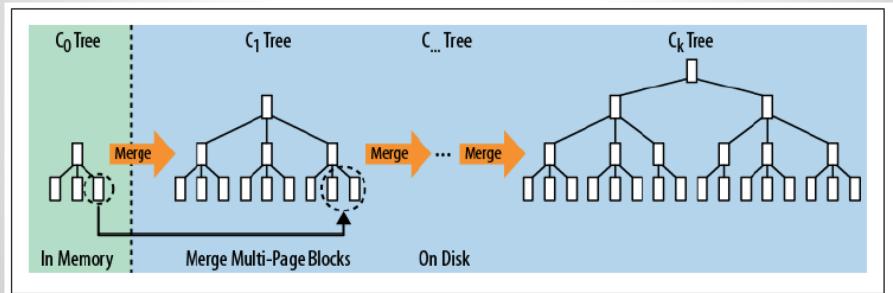


Log-Structured Merge-Tree

- Log-structured merge-trees, also known as LSM-trees, follow a different approach. Incoming data is stored in a logfile first, completely sequentially. Once the log has the modification saved, it then updates an in-memory store that holds the most recent updates for fast lookup.
- When the system has accrued enough updates and starts to fill up the inmemory store, it flushes the sorted list of key → record pairs to disk, creating a new store file. Then the updates to the log can be thrown away, as all modifications have been persisted.

Log-Structured Merge-Tree

How a multipage block is merged from the in-memory tree into the next on-disk tree:



Compare: Seek VS Transfer

- B+ trees work well until there are too many modifications, because they force you to perform costly optimizations to retain that advantage for a limited amount of time. The more and faster you add data at random locations, the faster the pages become fragmented again. Eventually, you may take in data at a higher rate than the optimization process takes to rewrite the existing files. The updates and deletes are done at disk seek rates, rather than disk transfer rates.
- LSM-trees work at disk transfer rates and scale much better to handle large amounts of data. They also guarantee a very consistent insert rate, as they transform random writes into sequential writes using the logfile plus in-memory store.

Compare: Seek VS Transfer

As discussed, there are two different database paradigms: one is seek and the other is transfer.

Seek is typically found in RDBMS and is caused by the B-tree or B+ tree structures used to store the data. It operates at the disk seek rate, resulting in log(N) seeks per access.

Transfer, on the other hand, as used by LSM-trees, sorts and merges files while operating at transfer rates, and takes log(updates) operations.

Compare: Seek VS Transfer

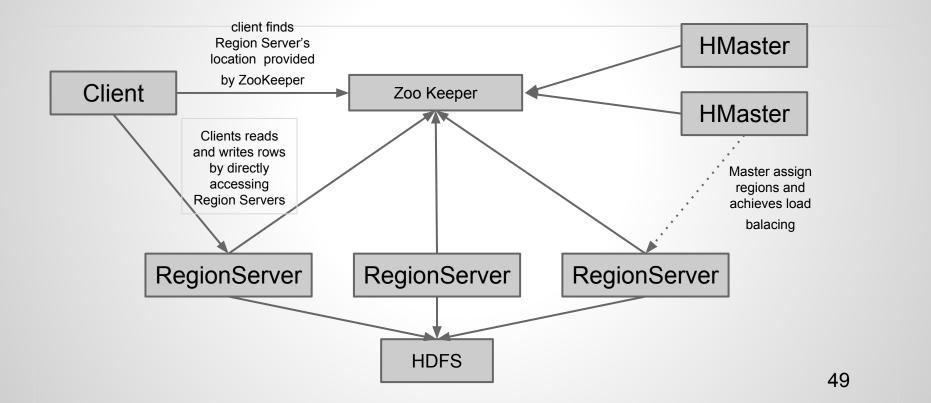
At scale seek, seek is inefficient compared to transfer:

- 10 MB/second transfer bandwidth
- 10 milliseconds disk seek time
- 100 bytes per entry (10 billion entries)
- 10 KB per page (1 billion pages)

When updating 1% of entries (100,000,000), it takes:

- 1,000 days with random B-tree updates
- 100 days with batched B-tree updates
- 1 day with sort and merge

Cluster Architecture



-ROOT- and .META.

Zookeeper records the location of -ROOT- table -ROOT- records Region information of .META. tables .META. records Region information of user tables

The mapping of Regions to Region Server is kept in a system table called . META. When trying to read or write data from HBase, the clients read the required Region information from the .META table and directly communicate with the appropriate Region Server. Each Region is identified by the start key (inclusive) and the end key (exclusive)

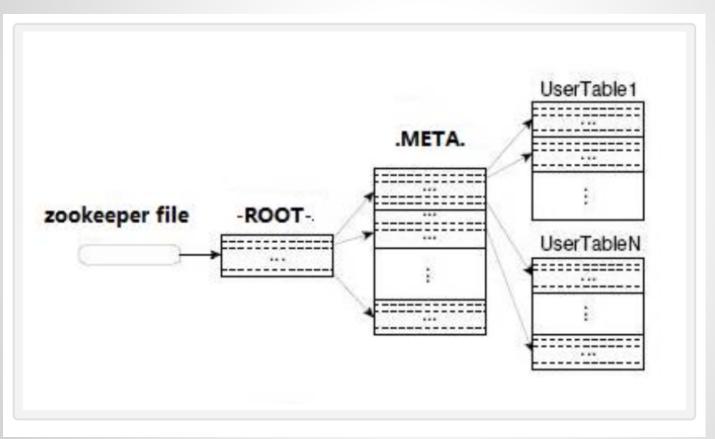
Communication Flow

a new client contacts the ZooKeeper ensemble(a separate cluster of ZooKeeper nodes). It does so by retrieving the server name (i.e., hostname) that hosts the -ROOT- region from ZooKeeper.

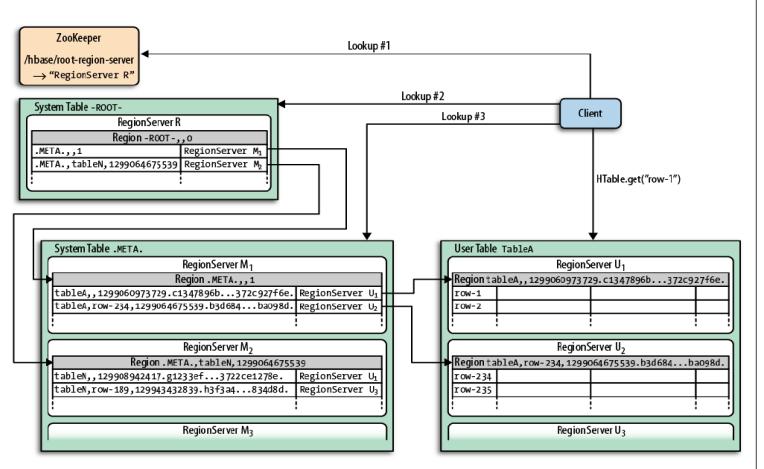
query that region server to get the server name that hosts the .META. table region containing the row key.

query the reported .META. server and retrieve the server name that has the region containing the row key the client is looking for.

Communication Flow




52



Summary

- Motivation -> Random read/write access
- Data Model -> Column family and qualifier, Versions
- Distributed Nature -> Master, Region, RegionServer
- Data Operations -> Get,Scan,Put,Delete
- Access APIs -> Java, REST, Thrift
- Architecture -> LSM Tree, Communication Workflow

Questions?



ZooKeeper

- ZooKeeper is a high-performance coordination service for distributed applications(like HBase). It
 exposes common services like naming, configuration management, synchronization, and group
 services, in a simple interface so you don't have to write them from scratch. You can use it offthe-shelf to implement consensus, group management, leader election, and presence protocols.
 And you can build on it for your own, specific needs.
- HBase relies completely on Zookeeper. HBase provides you the option to use its built-in Zookeeper which will get started whenever you start HBase.
- HBase depends on a running ZooKeeper cluster. All participating nodes and clients need to be able to access the running ZooKeeper ensemble. Apache HBase by default manages a ZooKeeper "cluster" for you. It will start and stop the ZooKeeper ensemble as part of the HBase start/stop process.