## Autonomous Vehicles P. Beeson (UTCS) Lecture 4: Visual Sensing 84 Vision Vision

- Vision is our most powerful sense. It provides us with an enormous amount of information about our environment and enables us to interact intelligently with the environment, all without direct physical contact. It is therefore not surprising that an enormous amount of effort has occurred to give machines a sense of vision (almost since the beginning of digital computer technology!)
- Vision is also our most complicated sense. While we can reconstruct views with high resolution on photographic paper, the next step of understanding how the brain processes the information from our eyes is still in its infancy.

# Autonomous Vehicles P. Beeson (UTCS) Lecture 4: Visual Sensing 85 Vision Image: CCDS

- The most common vision sensors are camera that use CCD (charged couple device) chips.
- A CCD chip is essentially an array of capacitors (around 5-25 microns) that are light sensitive.
- The array is comprised of 20,000 to several million pixels depending on the resolution.
- On exposure, a photon hits a pixel and releases energy which is stored until the image is read off the array.
- Usually give 640x480 (or larger) images at 30 Hz (or FPS)



Lecture 4: Visual Sensing

#### Grayscale images




These are referred to as grayscale or gray level images

P. Beeson (UTCS)

- Corresponds to achromatic or monochromatic light
- Light "devoid" of color
- Also results from equal levels of R-G-B in a color image
- Typically 8-bit unsigned chars with a dynamic range of [0,255]

 $0 \le I(x, y) \le 255$ 

# Autonomous Vehicles P. Beeson (UTCS) Lecture 4: Visual Sensing 87 Vision 67 Image Representation 67



61	29	29	57 1	99	192
222	200	197	135	167	222
203	203	203	137	137	165
208	208	201	124	142	111
208	203	200	190	127	92
204	201	200	218	173	139

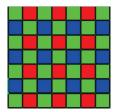
It's just a bunch of NUMBERS!



- Motivated by human visual system
  - 3 color receptor cells (cones) in the retina with different spectral response curves
- Used in color monitors and most video cameras
- Typically 3 8-bit unsigned chars for each color (R: [0,255], G:[0,255], B:[0,255])


### Autonomous Vehicles P. Beeson (UTCS) Lecture 4: Visual Sensing Vision Color CCDs

- In normal, inexpensive color cameras, CCD array are divided into 2x2 regions of green, red, and blue receptors.
  - Human vision is more responsive to green than red or blue
- Half the pixels in the CCD are allocated to green, a quarter to red and a quarter to blue
- Color is generated for the whole CCD by interpolating neighbor values
- The image we get has already undergone a "lossy compression"



## Autonomous Vehicles P. Beeson (UTCS) Lecture 4: Visual Sensing 90 Lvision Image: Color CCDs

- In more expensive cameras, there are 3 CCD chips, one that measures wavelengths of blue light, one for read, and one for green. green color
  - Three images are taken and combined into a single color image



### Autonomous Vehicles P. Beeson (UTCS) Lecture 4: Visual Sensing 91 Vision Vision

- Color Segmentation
- Edge Detection
- Line/Plane Fitting
- Road Detection
- Object Detection
  - Specially trained detectors for specific objects
  - Machine Learning Techniques
- Segmented color blobs or objects can be tracked across multiple frames of video.



P. Beeson (UTCS)

- Computationally inexpensive (relative to other features)
- "Unnatural" colors are easy to track: e.g., bright pink
- Combines easily with other features for robust tracking

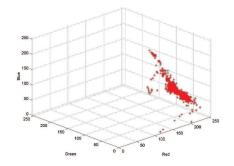


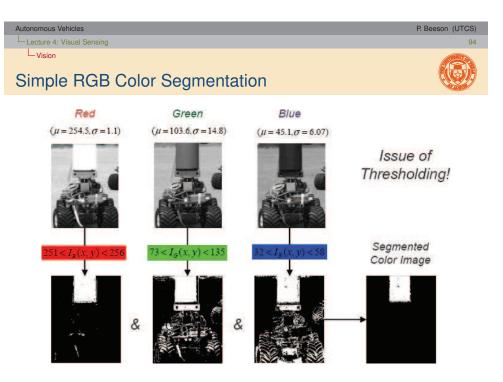


## Autonomous Vehicles P. Beeson (UTCS) Lecture 4: Visual Sensing 93 Lvision 03 Color Segmentation Image: Color Segmentation

How do we segment a single color?

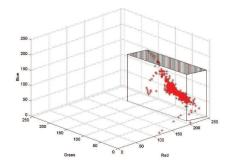
- We need to model is mathematically a priori
- In other words, the robot needs models of colors it is looking for in its memory





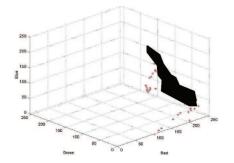
## Autonomous Vehicles P. Beeson (UTCS) Lecture 4: Visual Sensing 95 Vision 95 Segmentation Issues

- The approach surrounds the color with a box
- This captures the color, but also many other colors that are not of interest
- Remember, each POINT represents a unique color




# Autonomous Vehicles P. Beeson (UTCS) Lecture 4: Visual Sensing 96 Vision 96 Alternative Approach Image: Construction of the sense of the s

- Bound the color with a three-dimensional solid
- Best color representation
- Requires a 3D lookup table, which for even a 8-bit color depth is
   > 16 MB







Vision




P. Beeson (UTCS)

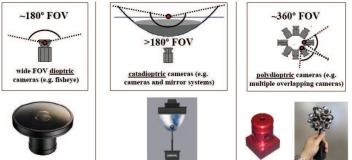
**Standard Vision Issues** 



- Benefits:
  - No explicit maximum range
  - Passive sensor
  - Relatively inexpensive
- Drawbacks:
  - Noisy across multiple frames
  - Detects blue light more poorly than red and green
  - Sensitive to illumination changes / dynamic range
    - Color constancy
    - Dark illumination yields little information
    - Too bright of illumination saturates pixels: causing white images or blooming (bleeding of energy into neighboring pixels).
  - 3D information is lost in 2D projection



• Omnidirectional Cameras can come in 3 Types

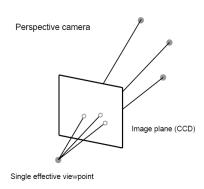


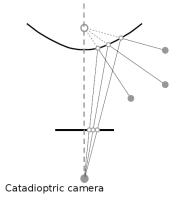
Dioptric

Catadioptric











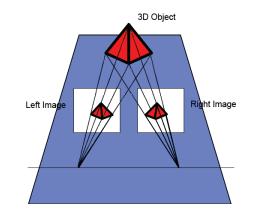


Autonomous Vehicles	P. Beeson (UTCS)
Lecture 4: Visual Sensing	101
Commidirectional Cameras	



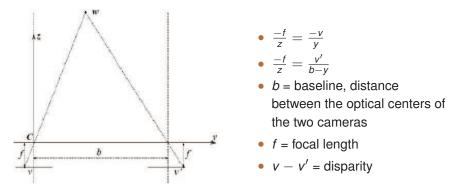


Reclaim some 3D info from two images taken at different locations





The simplified case is an ideal case. It assumes that both cameras are identical and are aligned on a horizontal axis.





- $Z = \frac{bf}{v-v'}$
- Distance is inversely proportional to disparity (v v')
  - closer objects can be measured more accurately
  - Disparity is proportional to *b*.
    - For a given disparity error, the accuracy of the depth estimate increases with increasing baseline *b*.
    - However, as *b* is increased, some objects may appear in one camera, but not in the other.
- Two identical cameras do not exist in nature!
- Aligning both cameras on a horizontal axis is very hard.

- Vision

#### Correspondence Problem



P. Beeson (UTCS)

- Correspondence Problem: Finding two matching points in the two images which are projection of the same 3D real point
- Hard problem
  - Point (or nearby neighborhood) must be distinctive: no flat untextured walls
  - Sometimes there are multiple matches
  - Looking for *m* points (or small regions) in an N pixel image is exponential, O(m<sup>N</sup>).



#### Autonomous Vehicles P. Beeson (UTCS) Lecture 4: Visual Sensing Vision **Common Solution**

- Lots of calibration needed to get image coordinates to real world coordinates
- Typically distance info is only for objects within a few meters of the cameras.



Left image Right image 106



Disparity map