Inline Reference Monitors: SFI, CFI, XFI, WIT, NaCl

Vitaly Shmatikov

Reading Assignment

- ◆Abadi et al. "Control-flow integrity" (CCS 2005).
- ◆Akritidis et al. "Preventing memory error exploits with WIT" (Oakland 2008).
- ◆Yee et al. "Native Client: a sandbox for portable, untrusted x86 native code" (Oakland 2009).

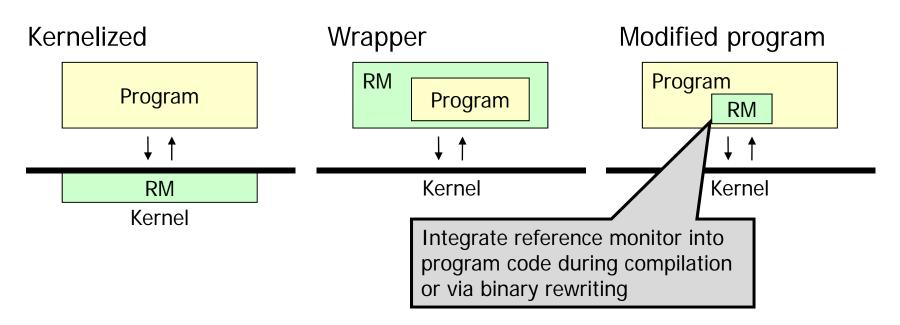
Reference Monitor

- Observes execution of the program/process
 - At what level? Possibilities: hardware, OS, network
- Halts or contain execution if the program is about to violate the security policy
 - What's a "security policy"?
 - Which system events are relevant to the policy?
 - Instructions, memory accesses, system calls, network packets...
- Cannot be circumvented by the monitored process
- Most enforcement mechanisms we will see are example of reference monitors

Enforceable Security Policies

- Reference monitors can only enforce safety policies [Schneider '98]
 - Execution of a process is a sequence of states
 - Safety policy is a predicate on a prefix of the sequence
 - Policy must depend only on the past of a particular execution;
 once it becomes false, it's always false
- ◆ Not policies that require knowledge of the future
 - "If this server accepts a SYN packet, it will eventually send a response"
- ◆ Not policies that deal with all possible executions
 - "This program should never reveal a secret"

Reference Monitor Implementation



- Policies can depend on application semantics
- Enforcement doesn't require context switches in the kernel
- Lower performance overhead

What Makes a Process Safe?

- ◆Memory safety: all memory accesses are "correct"
 - Respect array bounds, don't stomp on another process's memory, separation between code and data
- Control-flow safety: all control transfers are envisioned by the original program
 - No arbitrary jumps, no calls to library routines that the original program did not call
 - ... but wait until we see mimicry attacks
- Type safety: all function calls and operations have arguments of correct type

OS As A Reference Monitor

- Collection of running processes and files
 - Processes are associated with users
 - Files have access control lists (ACLs) saying which users can read/write/execute them
- OS enforces a variety of safety policies
 - File accesses are checked against file's ACL
 - Process cannot write into memory of another process
 - Some operations require superuser privileges
 - But may need to switch back and forth (e.g., setuid in Unix)
 - Enforce CPU sharing, disk quotas, etc.
- Same policy for all processes of the same user

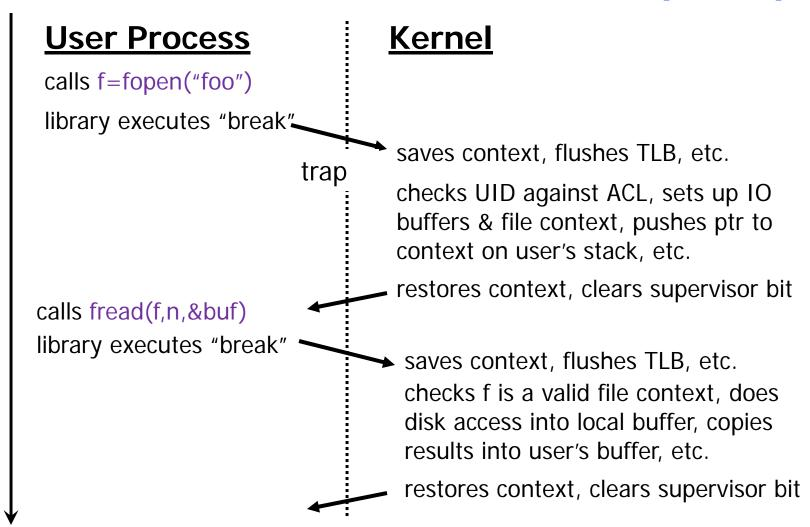
Hardware Mechanisms: TLB

- ◆TLB: Translation Lookaside Buffer
 - Maps virtual to physical addresses
 - Located next to the cache
 - Only supervisor process can manipulate TLB
 - But if OS is compromised, malicious code can abuse TLB to make itself invisible in virtual memory (Shadow Walker)
- TLB miss raises a page fault exception
 - Control is transferred to OS (in supervisor mode)
 - OS brings the missing page to the memory
- This is an expensive context switch

Steps in a System Call

Lime

[Morrisett]



Modern Hardware Meets Security

- Modern hardware: large number of registers, big memory pages
- ◆Principle of least privilege ⇒ each process should live in its own hardware address space
- ... but the performance cost of inter-process communication is increasing
 - Context switches are very expensive
 - Trapping into OS kernel requires flushing TLB and cache, computing jump destination, copying memory
- Conflict: isolation vs. cheap communication

Software Fault Isolation (SFI)

[Wahbe et al. SOSP '93]

- Processes live in the same hardware address space; software reference monitor isolates them
 - Each process is assigned a logical "fault domain"
 - Check all memory references and jumps to ensure they don't leave process's domain
- Tradeoff: checking vs. communication
 - Pay the cost of executing checks for each memory access and control transfer to save the cost of context switching when trapping into the kernel

Fault Domains

- Process's code and data in one memory segment
 - Identified by a unique pattern of upper bits
 - Code is separate from data (heap, stack, etc.)
 - Think of a fault domain as a "sandbox"
- Binary modified so that it cannot escape domain
 - Addresses masked so that all memory writes are to addresses within the segment
 - Coarse-grained memory safety (viz. array bounds checking)
 - Code inserted before each jump to ensure that the destination is within the segment
- Does this help much against buffer overflows?

Verifying Jumps and Stores

- If target address can be determined statically, mask it with the segment's upper bits
 - Crash, but won't stomp on another process's memory
- If address unknown until runtime, insert checking code before the instruction
- Ensure that code can't jump around the checks
 - Target address held in a dedicated register
 - Its value is changed only by inserted code, atomically, and only with a value from the data segment
- Mainly concerned with executing untrusted code

Simple SFI Example

- ◆Fault domain = from 0x1200 to 0x12FF
- Original code: write x
- ♦ Naïve SFI: x := x & 00FF
 - $x := x \mid 1200$

convert x into an address that lies within the fault domain

write x

What if the code jumps right here?

◆Better SFI:

$$tmp := x \& 00FF$$

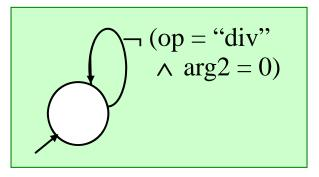
write tmp

Inline Reference Monitor

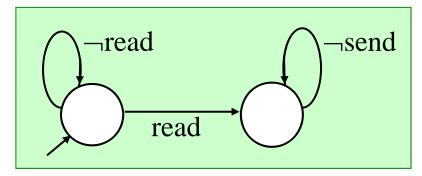
- Generalize SFI to more general safety policies than just memory safety
 - Policy specified in some formal language
 - Policy deal with application-level concepts: access to system resources, network events, etc.
 - "No process should send to the network after reading a file",
 "No process should open more than 3 windows", ...
- Policy checks are integrated into the binary code
 - Via binary rewriting or when compiling
- Inserted checks should be uncircumventable
 - Rely on SFI for basic memory safety

Policy Specification in SASI

[Cornell project]



No division by zero



No network send after file read

SASI policies are finite-state automata

- Can express any safety policy
- Easy to analyze, emulate, compile
- Written in SAL language (textual version of diagrams)

Policy Enforcement

- Checking before every instruction is an overkill
 - Check "No division by zero" only before DIV
- ◆SASI uses partial evaluation
 - Insert policy checks before every instruction, then rely on static analysis to eliminate unnecessary checks
- There is a "semantic gap" between individual instructions and policy-level events
 - Applications use abstractions such as strings, types, files, function calls, etc.
 - Reference monitor must synthesize these abstractions from low-level assembly code

CFI: Control-Flow Integrity

[Abadi et al.]

- Main idea: pre-determine control flow graph (CFG) of an application
 - Static analysis of source code
 - Static binary analysis ← CFI
 - Execution profiling
 - Explicit specification of security policy
- Execution must follow the pre-determined control flow graph

CFI: Binary Instrumentation

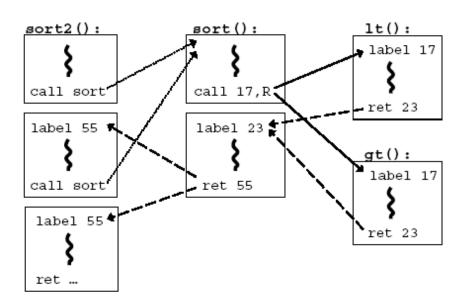
- Use binary rewriting to instrument code with runtime checks (similar to SFI)
- Inserted checks ensure that the execution always stays within the statically determined CFG
 - Whenever an instruction transfers control, destination must be valid according to the CFG
- Goal: prevent injection of arbitrary code and invalid control transfers (e.g., return-to-libc)
 - Secure even if the attacker has complete control over the thread's address space

CFG Example

```
bool lt(int x, int y) {
    return x < y;
}

bool gt(int x, int y) {
    return x > y;
}

sort2(int a[], int b[], int len) {
    sort( a, len, lt );
    sort( b, len, gt );
}
```



CFI: Control Flow Enforcement

- ◆For each control transfer, determine statically its possible destination(s)
- Insert a unique bit pattern at every destination
 - Two destinations are equivalent if CFG contains edges to each from the same source
 - This is imprecise (why?)
 - Use same bit pattern for equivalent destinations
- ◆Insert binary code that at runtime will check whether the bit pattern of the target instruction matches the pattern of possible destinations

CFI: Example of Instrumentation

Original code

| Source | | | Destination | | |
|--------------|--------------|-----------------|--------------|------------------|-------|
| Opcode bytes | Instructions | | Opcode bytes | Instructions | |
| FF E1 | jmp ecx | ; computed jump | 8B 44 24 04 | mov eax, [esp+4] | ; dst |

Instrumented code

```
B8 77 56 34 12
                        eax. 12345677h
                                                                 3E OF 18 05
                                             load ID-1
                                                                 78 56 34 12
                                             add 1 for ID
                         [ecx+4], eax
                                                                 8B 44 24 04
39 41 04
                                            ; compare w/dst
                                                                                 mov / eax, [esp+4]
                                                                                                       : dst
                         error_label
                                              if != fail
                                              jump to label
                    jmp
                         ecx
```

Jump to the destination only if the tag is equal to "12345678" Abuse an x86 assembly instruction to insert "12345678" tag into the binary

CFI: Preventing Circumvention

◆Unique IDs

- Bit patterns chosen as destination IDs must not appear anywhere else in the code memory except ID checks
- ◆Non-writable code
 - Program should not modify code memory at runtime
 - What about run-time code generation and self-modification?
- Non-executable data
 - Program should not execute data as if it were code
- ◆Enforcement: hardware support + prohibit system calls that change protection state + verification at load-time

Improving CFI Precision

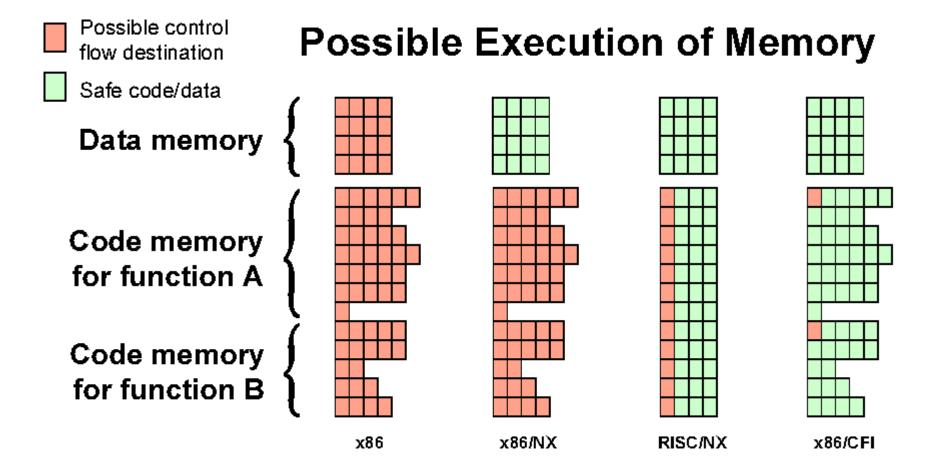
- Suppose a call from A goes to C, and a call from B goes to either C, or D (when can this happen?)
 - CFI will use the same tag for C and D, but this allows an "invalid" call from A to D
 - Possible solution: duplicate code or inline
 - Possible solution: multiple tags
- ◆Function F is called first from A, then from B; what's a valid destination for its return?
 - CFI will use the same tag for both call sites, but this allows F to return to B after being called from A
 - Solution: shadow call stack

CFI: Security Guarantees

- Effective against attacks based on illegitimate control-flow transfer
 - Stack-based buffer overflow, return-to-libc exploits, pointer subterfuge
- Does <u>not</u> protect against attacks that do not violate the program's original CFG
 - Incorrect arguments to system calls
 - Substitution of file names
 - Other data-only attacks

Possible Execution of Memory

[Erlingsson]



Next Step: XFI

Erlingsson et al. OSDI '06]

- Inline reference monitor added via binary rewriting
 - Can be applied to some legacy code
- Uses CFI as a building block to prevent circumvention
- Supports fine-grained access control policies for memory regions
 - More than simple memory safety (cf. SFI)
- Relies in part on load-time verification
 - Similar to "proof-carrying code"

Two Stacks

- XFI maintains a separate "scoped stack" with return addresses and some local variables
 - Keeps track of function calls, returns and exceptions
- Secure storage area for function-local information
 - Cannot be overflown, accessed via a computed reference or pointer, etc.
 - Stack integrity ensured by software guards
 - Presence of guards is determined by static verification when program is loaded
- Separate "allocation stack" for arrays and local variables whose address can be passed around

XFI: Memory Access Control

- Module has access to its own memory
 - With restrictions (e.g., shouldn't be able to corrupt its own scoped stack)
- Host can also grant access to other contiguous memory regions
 - Fine-grained: can restrict access to a single byte
 - Access to constant addresses and scoped stack verified statically
 - Inline memory guards verify other accesses at runtime
 - Fast inline verification for a certain address range; if fails, call special routines that check access control data structures

XFI: Preventing Circumvention

- ◆Integrity of the XFI protection environment
 - Basic control-flow integrity
 - "Scoped stack" prevents out-of-order execution paths even if they match control-flow graph
 - Dangerous instructions are never executed or their execution is restricted
 - For example, privileged instructions that change protection state, modify x86 flags, etc.
- Therefore, XFI modules can even run in kernel

WIT: Write Integrity Testing

[Akritidis et al.]

- Combines static analysis ...
 - For each memory write, compute the set of memory locations that may be the destination of the write
 - For each indirect control transfer, compute the set of addresses that may be the destination of the transfer
 - "Color table" assigns matching colors to instruction (write or jump) and all <u>statically valid destinations</u>
 - Is this sound? Complete?
- ... with dynamic enforcement
 - Code is instrumented with runtime checks to verify that destination of write or jump has the right color

WIT: Write Safety Analysis

- Start with off-the-shelf points-to analysis
 - Gives a conservative set of possible values for each ptr
- ◆A memory write instruction is "safe" if...
 - It has no explicit destination operand, or destination operand is a temporary, local or global variable
 - Such instructions either modify registers, or a constant number of bytes starting at a constant offset from the frame pointer or the data segment (example?)
 - ... or writes through a pointer that is always in bounds
 - How do we know statically that a pointer is always in bounds?
- Safe instructions require no runtime checks
- Can also infer safe destinations (how?)

WIT: Runtime Checks

- Statically, assign a distinct color to each <u>un</u>safe write instruction and all of its possible destinations
 - What if some destination can be written by two different instructions? Any security implications?
- Add a runtime check that destination color matches the statically assigned color
 - What attack is this intended to prevent?
- Same for indirect (computed) control transfers
 - Except for indirect jumps to library functions (done through pointers which are protected by write safety)
 - How is this different from CFI? Hint: think RET address

WIT: Additional Protections

- Change layout of stack frames to segregate safe and unsafe local variables
- Surround unsafe objects by guards/canaries
 - What attack is this intended to prevent? How?
- Wrappers for malloc()/calloc() and free()
 - malloc() assigns color to newly allocated memory
 - free() is complicated
 - Has the same (statically computed) color as the freed object
 - At runtime, treated as an unsafe write to this object
 - Reset color of object to 0 what attack does this prevent?
 - Several other subtle details and checks read the paper!

WIT: Handling Libraries

- ◆Basic WIT doesn't work for libraries (why?)
- Instead, assign the same, standard color to all unsafe objects allocated by library functions and surround them by guards
 - Different from the colors of safe objects and guards
 - Prevents buffer overflows
 - What attack does this <u>not</u> prevent?
- Wrappers for memory copying functions
 - For example, memcpy() and strcpy()
 - Receive color of the destination as an extra argument, check at runtime that it matches static color

Native Client

[Yee et al. - Google]

- Goal: download an x86 binary and run it "safely"
 - Much better performance than JavaScript, Java, etc.
- ActiveX: verify signature, then unrestricted
 - Critically depends on user's understanding of trust
- .NET controls: IL bytecode + verification
- ◆ Native Client: sandbox for untrusted x86 code
 - Restricted subset of x86 assembly
 - SFI-like sandbox ensures memory safety
 - Restricted system interface
 - (Close to) native performance

NaCl Sandbox

- Code is restricted to a subset of x86 assembly
 - Enables reliable disassembly and efficient validation
 - No unsafe instructions
 - syscall, int, ret, memory-dependent jmp and call, privileged instructions, modifications of segment state ...
- ◆No loads or stores outside dedicated segment
 - Address space constrained to 0 mod 32 segment
 - Similar to SFI
- Control-flow integrity

Constraints for NaCl Binaries

Once loaded into the memory, the binary is not writable, C1enforced by OS-level protection mechanisms during execution. The binary is statically linked at a start address of zero, with the first byte of text at 64K. All indirect control transfers use a nacljmp pseudoinstruction (defined below). The binary is padded up to the nearest page with at least C4 one hlt instruction (0xf4). The binary contains no instructions or pseudo-instructions overlapping a 32-byte boundary. C6 All valid instruction addresses are reachable by a fallthrough disassembly that starts at the load (base) address. All direct control transfers target valid instructions.

Control-Flow Integrity in NaCl

- ◆For each direct branch, statically compute target and verify that it's a valid instruction
 - Must be reachable by fall-through disassembly
- ◆ Indirect branches must be encoded as

```
and %eax, 0xffffffe0
jmp *%eax
```

- Guarantees that target is 32-byte aligned
- Works because of restriction to the zero-based segment
- Very efficient enforcement of control-flow integrity

◆No RET

Sandboxing sequence, then indirect jump

Interacting with Host Machine

- Trusted runtime environment for thread creation, memory management, other system services
- ◆Untrusted → trusted control transfer: trampolines
 - Start at 0 mod 32 addresses (why?) in the first 64K of the NaCl module address space
 - First 4K are read- and write-protected (why?)
 - Reset registers, restore thread stack (outside module's address space), invoke trusted service handlers
- ◆Trusted → untrusted control transfer: springboard
 - Start at non-0 mod 32 addresses (why?)
 - Can jump to any untrusted address, start threads

Other Aspects of NaCl Sandbox

- No hardware exceptions or external interrupts
 - Because segment register is used for isolation, stack appears invalid to the OS ⇒ no way to handle
- No network access via OS, only via JavaScript in browser
 - No system calls such as connect() and accept()
 - JavaScript networking is subject to same-origin policy
- ◆IMC: inter-module communication service
 - Special IPC socket-like abstraction
 - Accessible from JavaScript via DOM object, can be passed around and used to establish shared memory